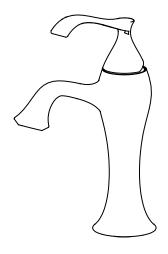


# M1001 | Single Lever Basin Mixer



### **SPECIFICATIONS:**

- Solid Brass construction
- Single Hole Installation
- 23 LPM Flow Rate at 3 BAR
- Ceramic disc cartridge allows both volume and temperature control

#### FINISHES:

• Chrome - M1001

#### **STANDARDS:**

• ASME A112.18.1 / CSA B125.1, NSF-61 & EPA Watersense

LowFlow Capable



**Legislation Compliance** 



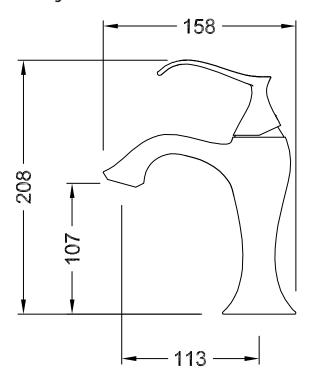
ZeroDrip Technology

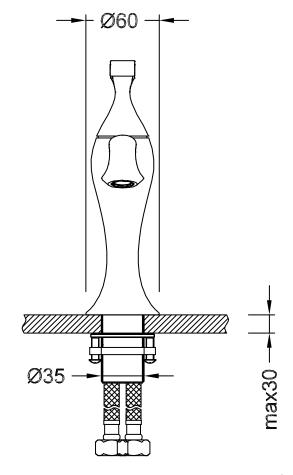


Belgian Mirror Finish



## **Technical Diagram**





Critical Dimensions in mm www.isenberg.in